
http://www.savoir-sans-frontieres.com

Vertical Passion

Jean-Pierre Petit




The Association Knowledge without Borders, founded and chaired by Professor Jean-Pierre Petit, astrophysicist, aims at spreading scientific and technical knowledge in as many countries as possible and in as many languages as possible. To this end, all his popular scientific works, which cover a period of thirty years, and more particularly the illustrated albums he has created, are now freely accessible. Anyone is now free to duplicate the present file, either in digital form or in the form of printed copies and circulate these copies to libraries , within the context of schools or universities or associations whose aims would be the same as the association , provided that they do not derive any profit from this circulation and that they do not have any political, sectarian or confessional connotations. These pdf files may also be put on line in the computer networks of school and university libraries.



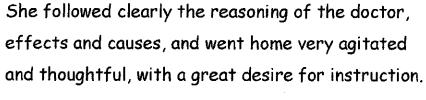
Jean-Pierre Petit intends to create numerous other works which will be accessible to a larger audience. Even illiterate people will be able to read them because the written parts will "speak" when the readers click on them. Thus it will be possible to use these works to support literacy schemes. Other albums will be "bilingual" in so far as it will be possible to switch from one language to another selected language with a mere click. Hence another tool made available to develop language skills.

Jean-Pierre Petit was born in 1937. He made his career in French research. He worked as a plasma physicist, he directed a computer science centre, he has created softwares, he has published hundreds of articles in scientific magazines, dealing with subjects ranging from fluid mechanics to theoretical cosmology. He has published about thirty books which have been translated in numerous languages.


The association can be contacted on the following internet site:




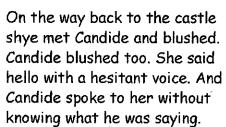
One day young Cunegonde, aged seventeen, saw professor Pangloss giving a lesson in experimental physics to Baroness's chambermaid in a wood near the castle. Having a special liking for science she observed the many experiments that she witnessed.(*)

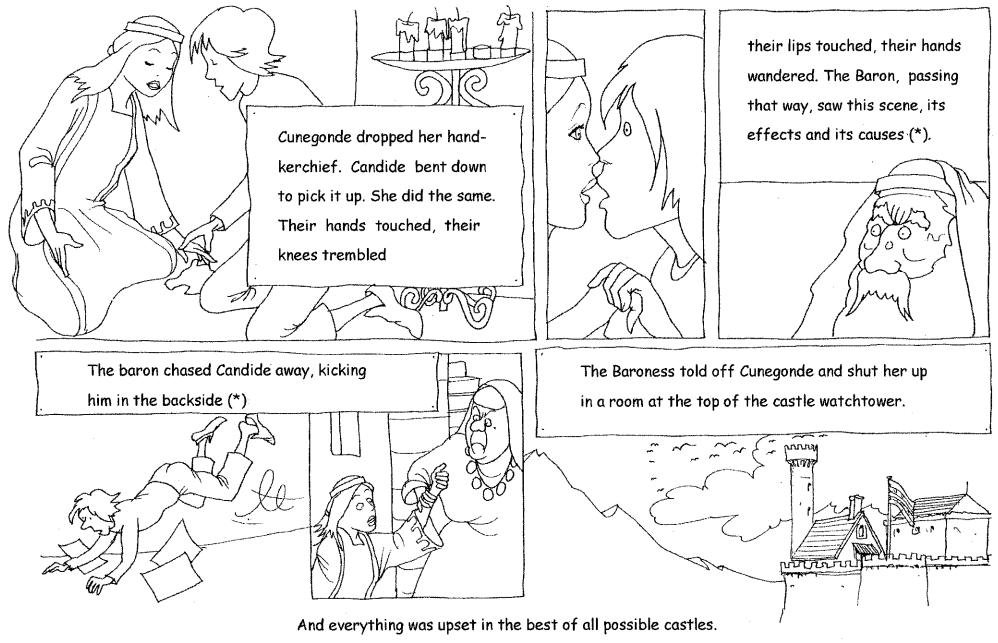



























Hey !?! I'm dropping like a stone.




This time you were really lucky that there was haystuck below you.

What happened?

I don't know. At a certain angle I lost all lift!?!

STALLING

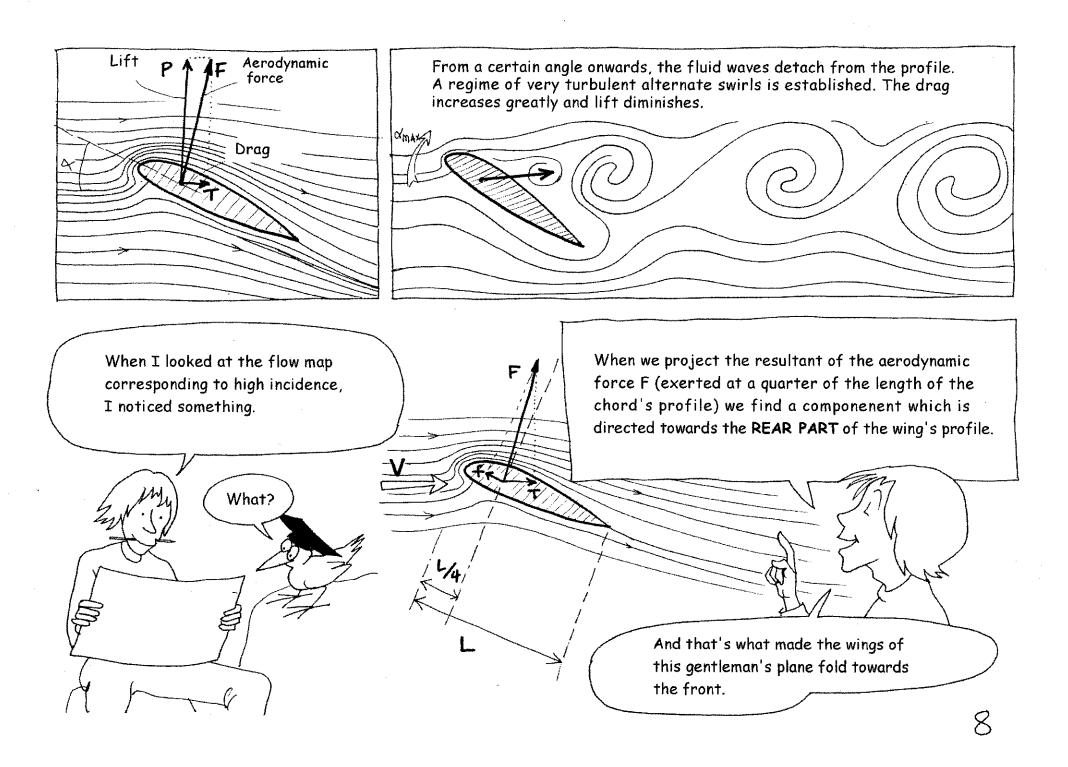
Well I won't be able to free Cunegonde with this machine. In fact I wonder if this thing has any future at all.

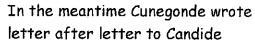


As there is no effect without cause we need to discove ra good reason for this sudden loss of lift.


There's no mention of this phenomenon in the 'Aspirisouffle' (*), just that lift is established when a regular flow sends the fluid downwards.


Now we just have to increase the angle.

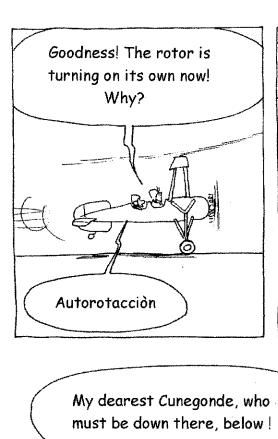





but her words were so inflamed that her missives burnt up before they reached the ground.











Ah master Pangloss, I flew over the castle and the tower where Cunegonde is held prisoner. On Mr de la Cierva's fantastic flying machine.

Oh misfortune! He's taking all his secrets with him. What is the mysterious force that turns the rotor?

The explanation is really quite simple: a rotor is made to turn. It is therefore possessed of a rotative virtue, so it turns. There is no effect without a cause.






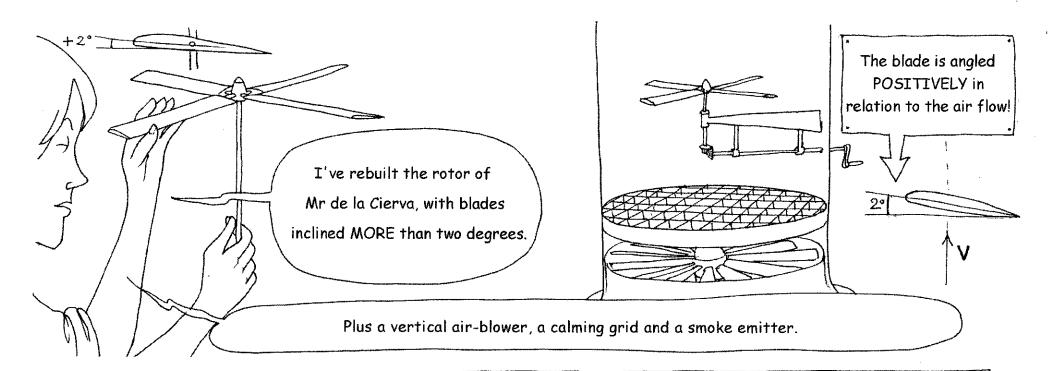



Your reasoning is most sound master, but I would like to know more...

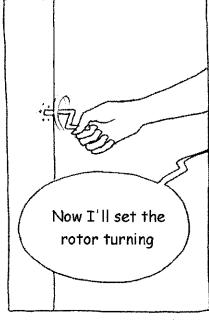





I think he's going to recreate the air blower that led Mr de la Cierva to discover the reason for this astonishing phenomenon.

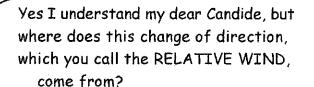





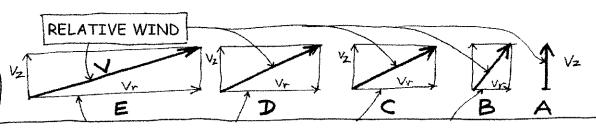






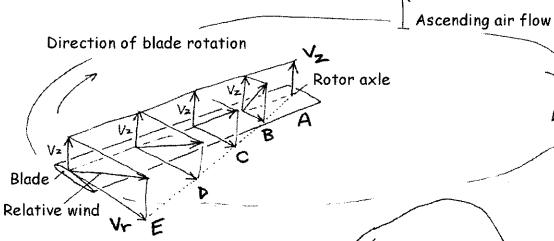




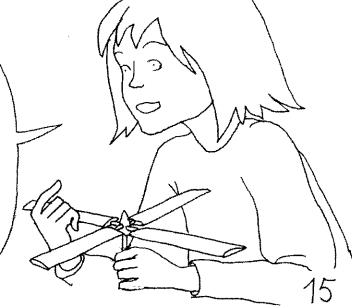


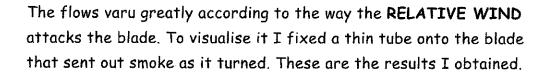
Vr: horizontal component of V relative due to the rotation of the blade.

Vz.

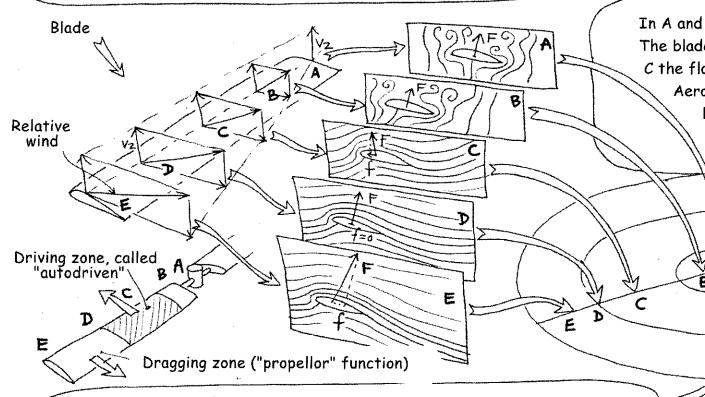


The rotor is immersed in an ascending airflow which corresponds to a speed Vz. This combines with the speed induced by the rotating movement of the blade Vr, a speed proportional to the distance from the axle. The result gives the RELATIVE WIND, which lays more and more on the blade the further it is from the axle. At the same time, the modulo of this speed increases, from the axle to the periphery.









In A and B the flow has come 'unstuck'.

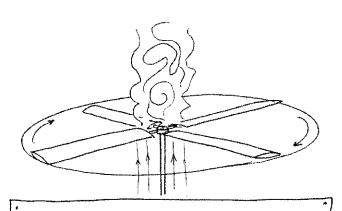
The blade created strong turbulence. In

C the flow is reattached to the profile.

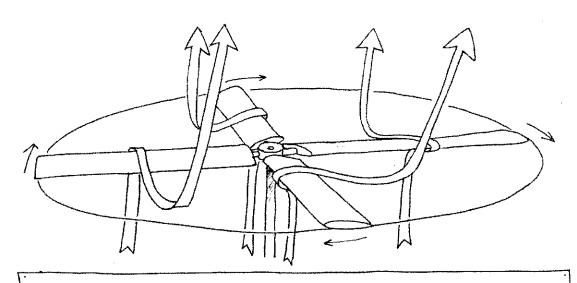
Aerodynamic force tends to pull the blade towards the front (driving zone, "autorotating", greyed)

In E the aerodynamic force, always directed upwards, tends to hold back the blade's movement. Figure D shows the limit-situation (f=0). In this regime of AUTOROTATION the shaded part of the blade is driving while the end of the blade "drags behind". An AUTOSTABLE regime is established.

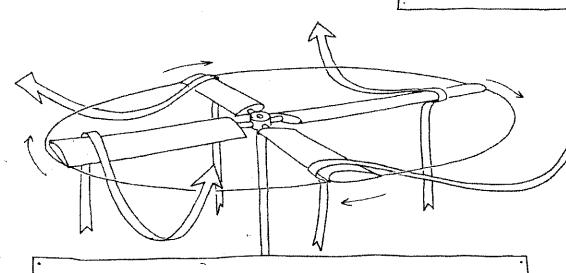
All that was experimented in a wind-tunnel by Juan de la Cierva



Above the central part ("detached" flow), there is a strong turbulent wake



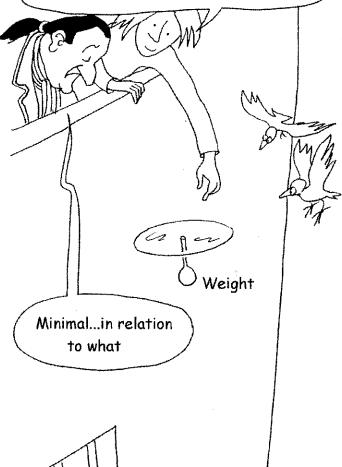
Here the flow is reattached to the blade's edge



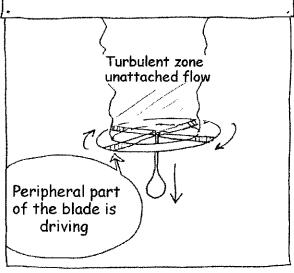
On the periphery, the impulse communicated to the air mass, directed downwards (INDUCED SPEED) is sufficient to push the air out beyond the disc area formed by the sweep of the blades.

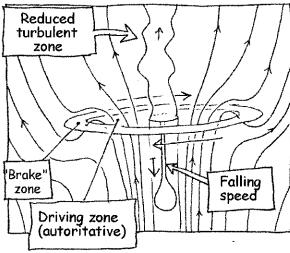
This gives the rather strange airflow shown above.

Look master Pangloss, I let go of this little model from the window after having given it a minimal impulsen

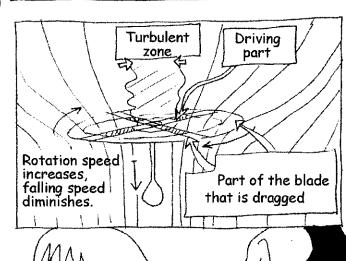


Enough to make the peripheral part of the blade turn at a speed which will cause the airflow to "reattach". Then it becomes "driving" and the rotation speed increases.

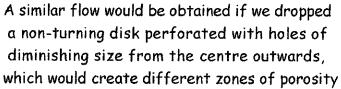




The turbulent part of the flow ("dragging") diminishes with the increase in rotation speed. A "dragging" part then appears towards the end of the blade.

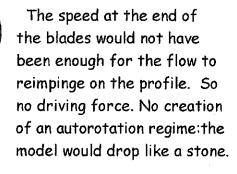


The rotation speed stabilises when the two couples balance each other. Then the autorotation regime is completely established and the speed of descent is minimal.



The Management

what would have happened if you hadn't given a sufficient amount of rotation at the beginning?



Large holes: passage of highly turbulent air

The disc doesn't turn

And the autogiro?

"Porous" zone

No holes, the fluid bypass the disc


For a while I thought that this idea might have allowed me to help Miss Cunegonde to escape, but I think I'd just end up with broken bones.

Nevertheless it turns (*)

Now that I've understood the mystery of the rotor's autorotation we just need to add a pinch of obliqueness. Then the rotor will behave like a disc whose porosity diminishes from the centre to the periphery.

In short, the autogiro is a distant cousin of the kite with a canvas of diminishing porosity, from the centre to the edge, through which the turbulent air passes.










You'll do no such thing! My daughter will never marry a simple commoner




But Candide isn't a commoner, he is the son of one of your relations!



... and 80 hunters... or one of them at least




But father, the 80 hunters were all high-born




Hmmm... I think when it comes to diplomacy we aren't quite there yet





In fact the aeroplane pilot wasn't wrong to want to nose up his machine. The best thing would be to change his tractive propellor into a system of lift. Then, while we're at it, we might as well remove the wings completely.








You can take the ladder away, I'm going to give it full throttle

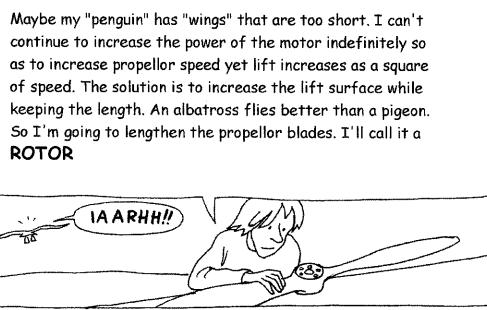


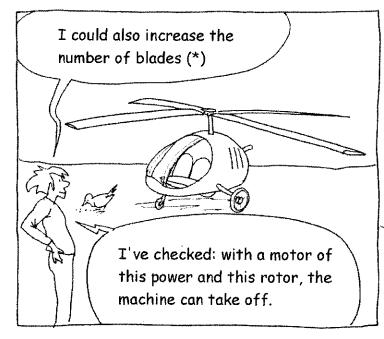









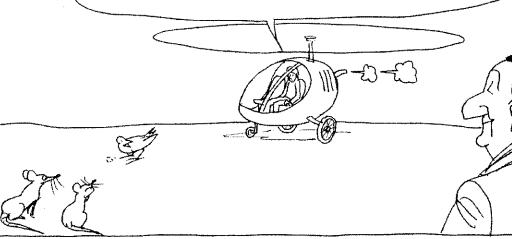






TORQUE

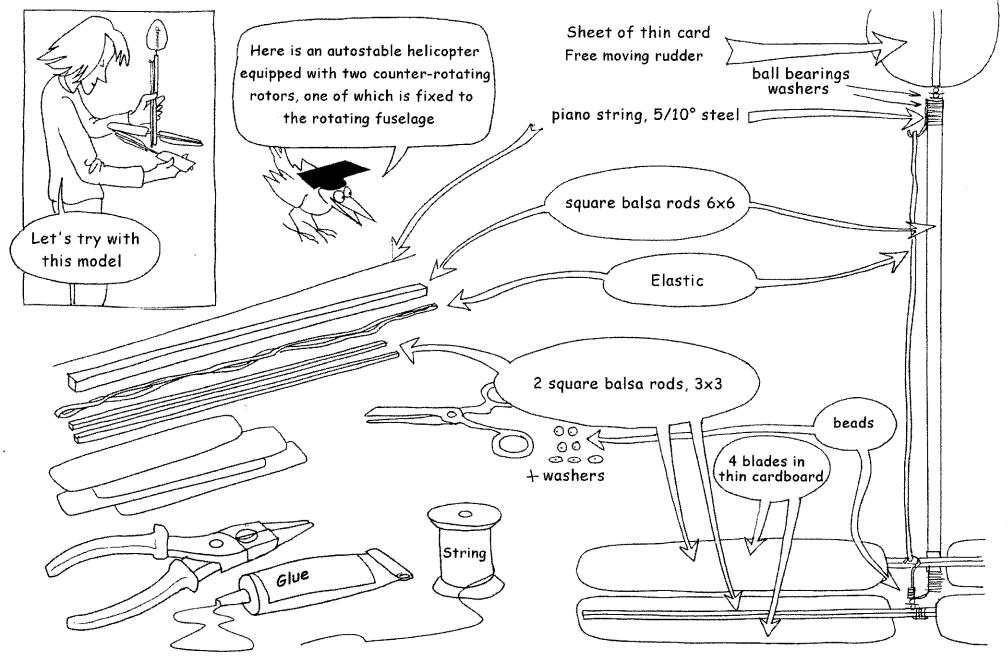
This time it should work. Contact!

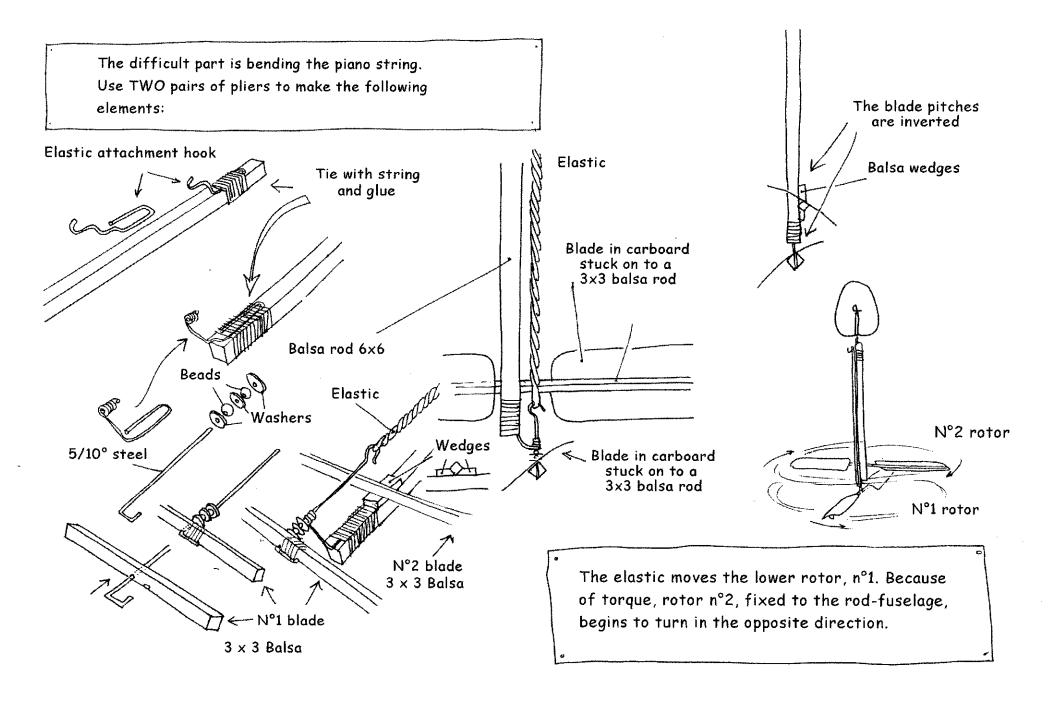


I took off Pangloss, I took off but my machine with its rotating sails started to turn itself in the opposite direction to the rotor.

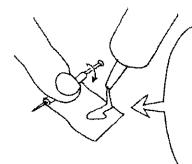


What a terrible experience Master. I had the impression that my brain was revolving inside my head!



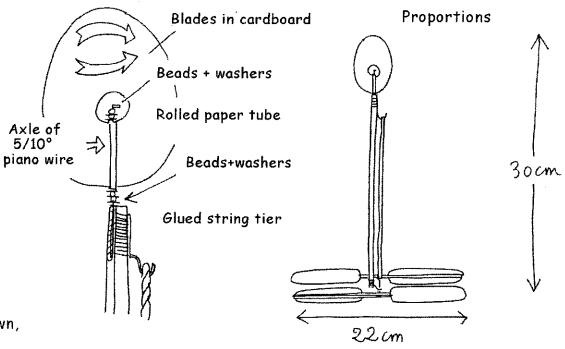



Construction of the upper blade which makes the machine autostable

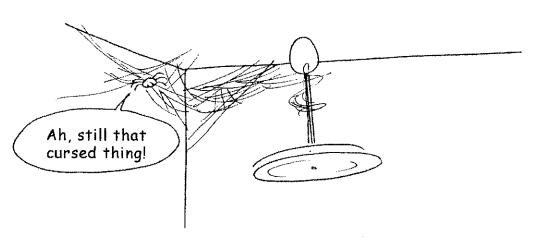


Roll a strip of paper around a big pin, add a bit of glue so as to make a small diameter tube.


When the helicopter tilts it goes off to the side. The effort of the upper blade straightens it immediately. Left on its own, it goes up swaying from side to side (*)








(*) When I was a child I used this to get rid of the spiders' webs on the ceiling of the Château de Thiors, in the Deux-Sevres (France).





Yves le Bec has written a book illustrated with fine drawings entitled « la véritable histoire de l'hélicoptère, de 1486 à 2005", published by Les Editions Jean Ducret S.A. CH-1022 Chavannes-près-Renens. ISBN 2-8399-0100-5. In it you'll find all the types of helicopter imagined by man.

I'm going to put an anti-torque rotor and the end of a tail. By coupling it mechanically to the main rotor it should work. When I increase motor speed, the tail rotor will follow it and torque compensation will be automatic.



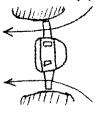
Come back immediately, if not you'll be cut up in a million pieces.



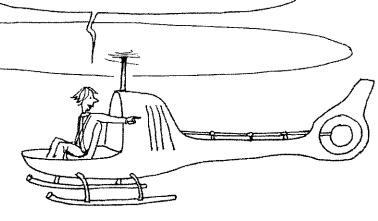




Pangloss, I've done it!




By putting a multiblade propellor inside a carenage, it's efficiency is increased and NOISE is reduced.



The antitorque tail rotor was invented by the Russian Yuriev and developed by Sikorsky.


(*) The "fenestron" was introduced by the Frenchman Mouille.



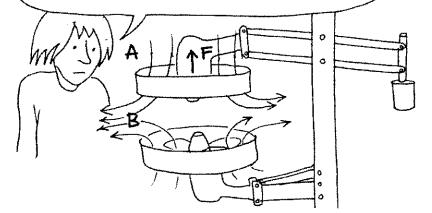
This shows that all is for the best in the best of all aeronautics.

GROUND EFFECT


It's odd but near the ground I manage to fly with a lot less power (*)



This machine is nothing more than a nice big fan. I'm going to work with two, putting them face to face.



At equal power, the force of ascension exerted on the fan A is greater when it is running facing fan B, which pushes air in the opposite direction, than if fan A was runing alone.



The flow 2 is the same as it would be if fan A was facing the ground

(*) The ground effect becomes important when the rotor is at a distance from the ground equal or inferior to half its diameter.

INCREASING RPM

My rotor has a fixed pitch. What value to choose? The greater the pitch, a high blade angle, the greater the **DRAG**, which brakes the rotation of the blade.



If, for some reason, my motor loses power, this drag will slow its rotation (*). If the speed corresponding to **RELATIVE WIND** diminishes, the stalling will extend along the entire profile. If that happens, goodbye machine! The pitch would have to be reduced immediately and the motor given full throttle to maintain the same regime for the rotor to increase the rotation speed.

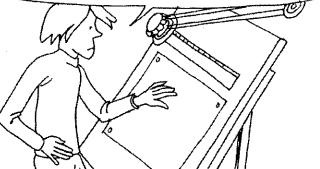
What did he say?



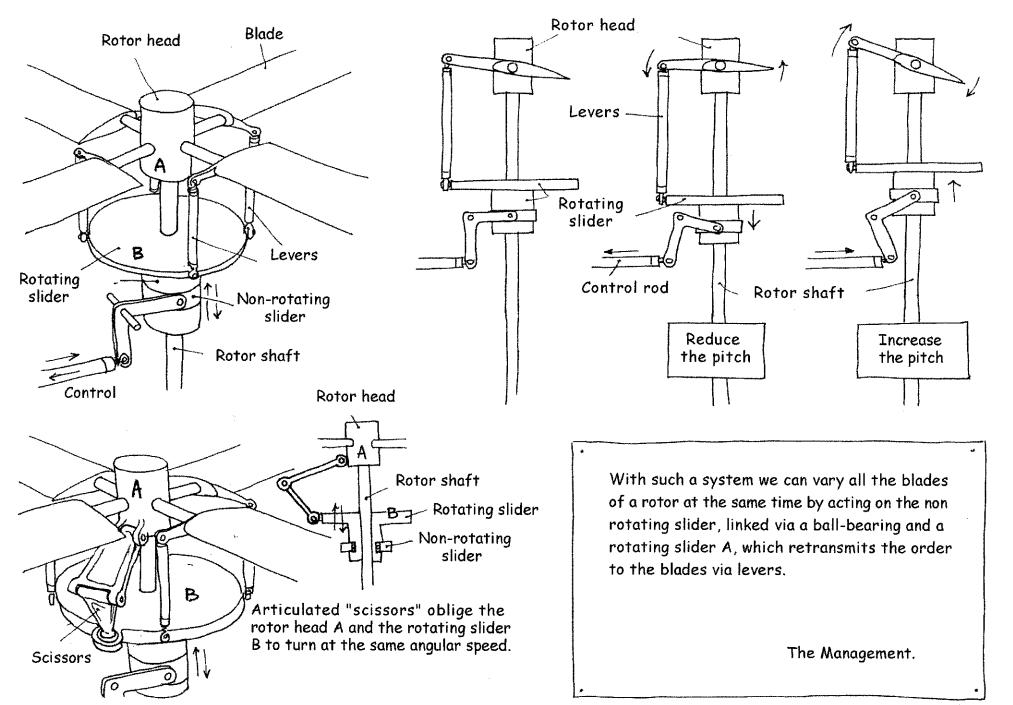
It's not your business, as far as
I know you don't have revolving sails?

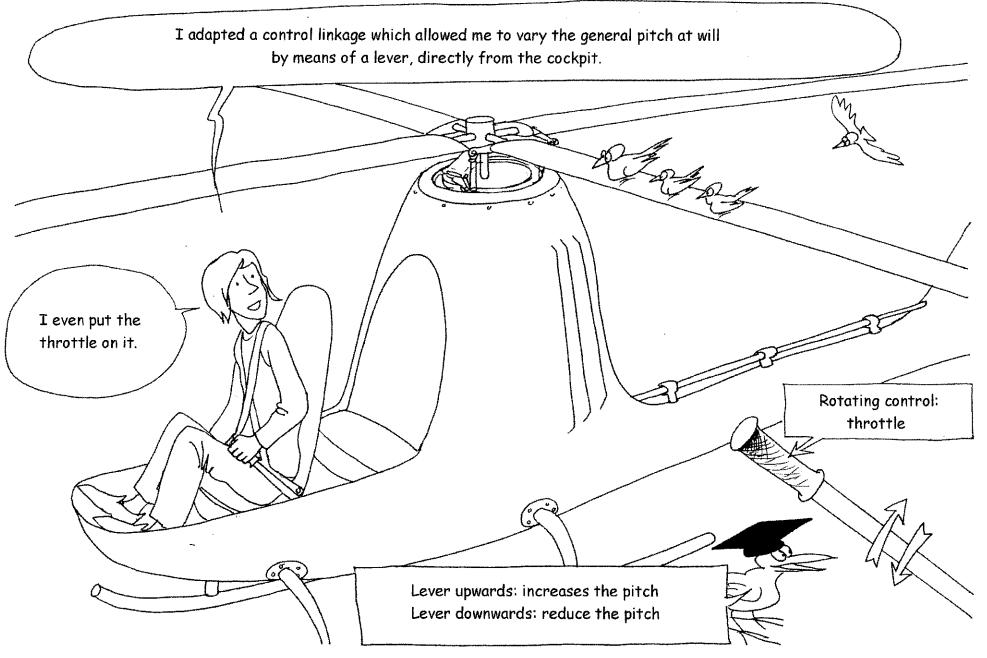
Erm...no. I don't think so.

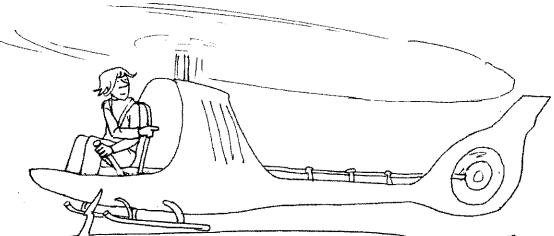
I need a way to be able to adjust the pitch when in flight, that is to say the angles of attack of the blades.



(*) A rotor whose motor stopped suddenly would be dangerously slowed within...one second.









So I adapted the same system to the tail rotor, antitorque, so as to avoid changes of direction when I changed the general pitch, and I added a foot control, a pedal, that lets me hover.





What, I can't hear anything...


OK, so I've made this flying machine, capable of carrying Cunegonde and me. I can go up, down or hover as I wish. Just one question left, how do I advance?

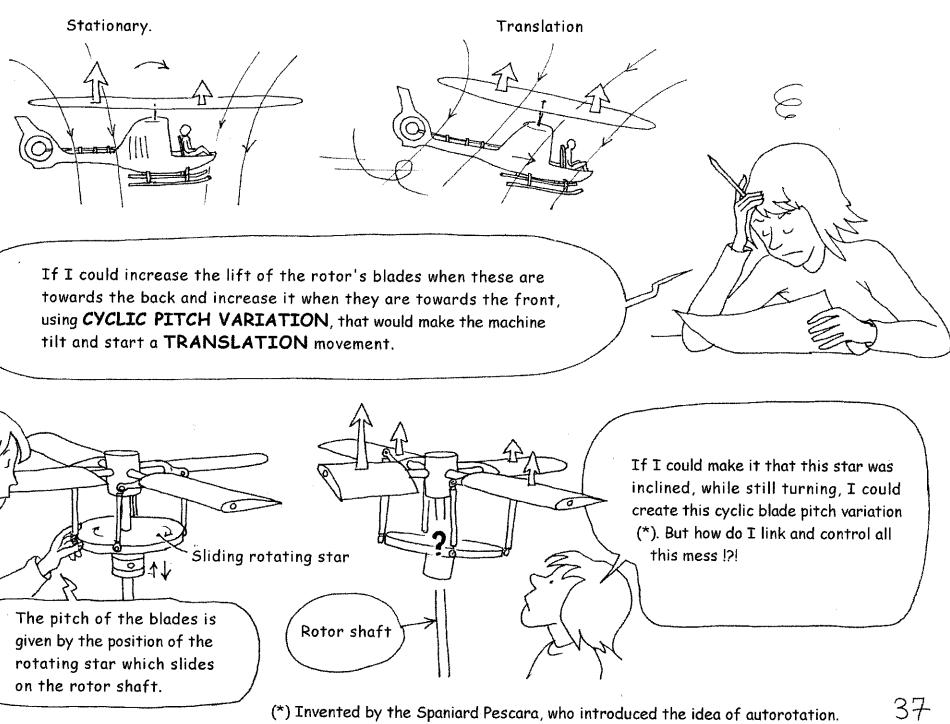







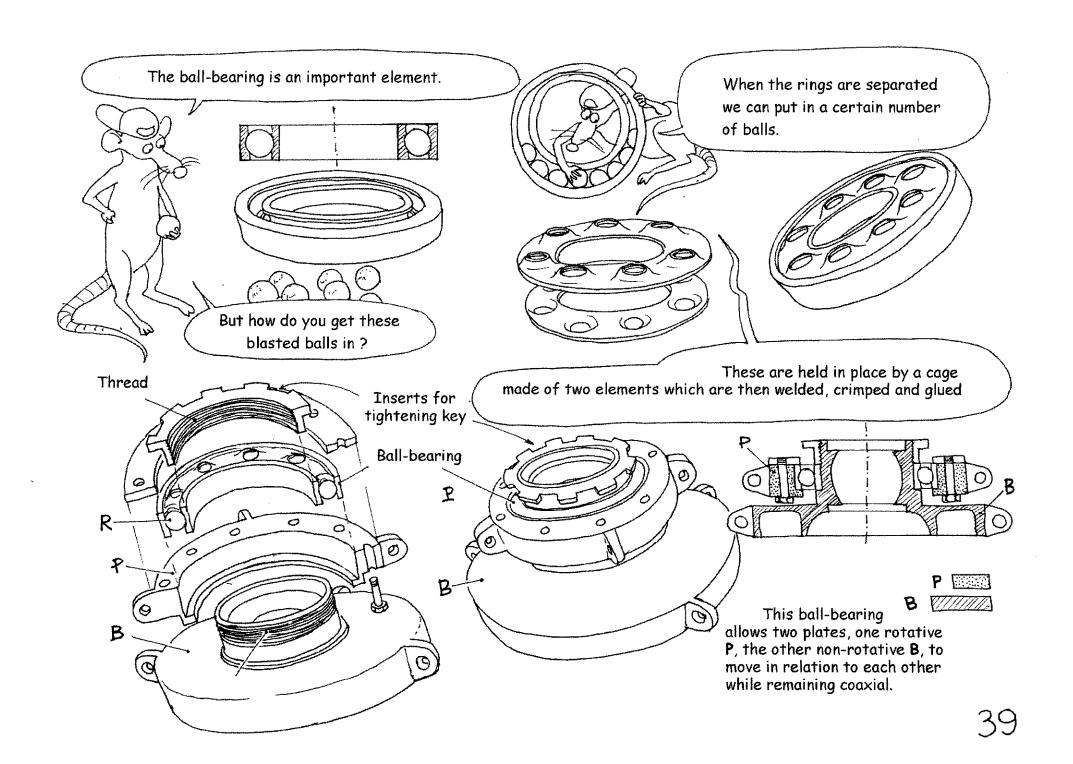








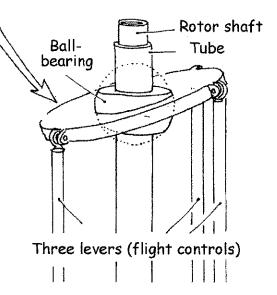
The life of a helicopter pilot hangs on a complex mechanical system bringing into play a set of levers of this type, cogwheels, ball-bearings. All these elements must be machined to the highest precision. Construction and maintenance costs are higher than for a plane. Since the 70s, new materials have been used, composites, elastomers and self-lubricating components, which have helped reduce their complexity, weight, construction costs and the maintenance schedule while improving reliability. But this is outside the scope of this book.



I don't want to worry you old friend, but your plane, from a mechanical point of view, is a joke.



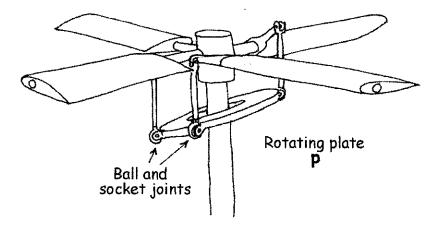
Plate **B**, non-rotative, whose orientation is set by the flight control lever, will pivot on this ball-bearing




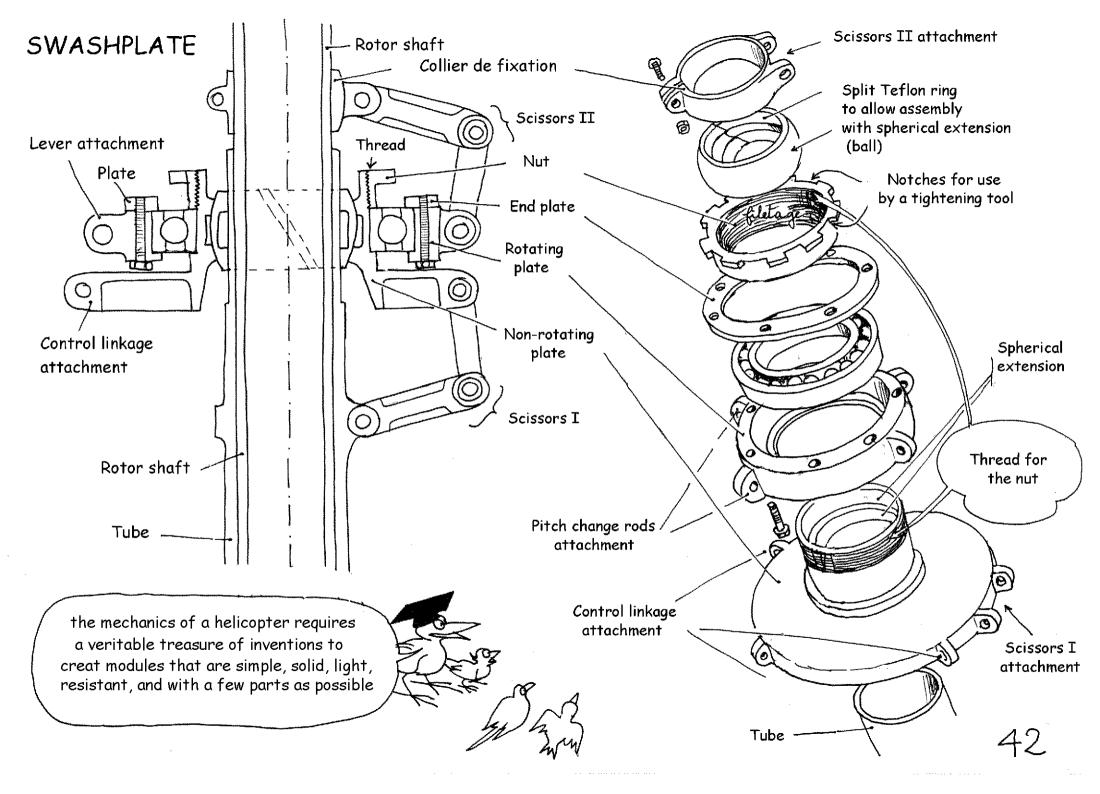
To make something work straight that is off kilter, the solution is a **BALL-BEARING**

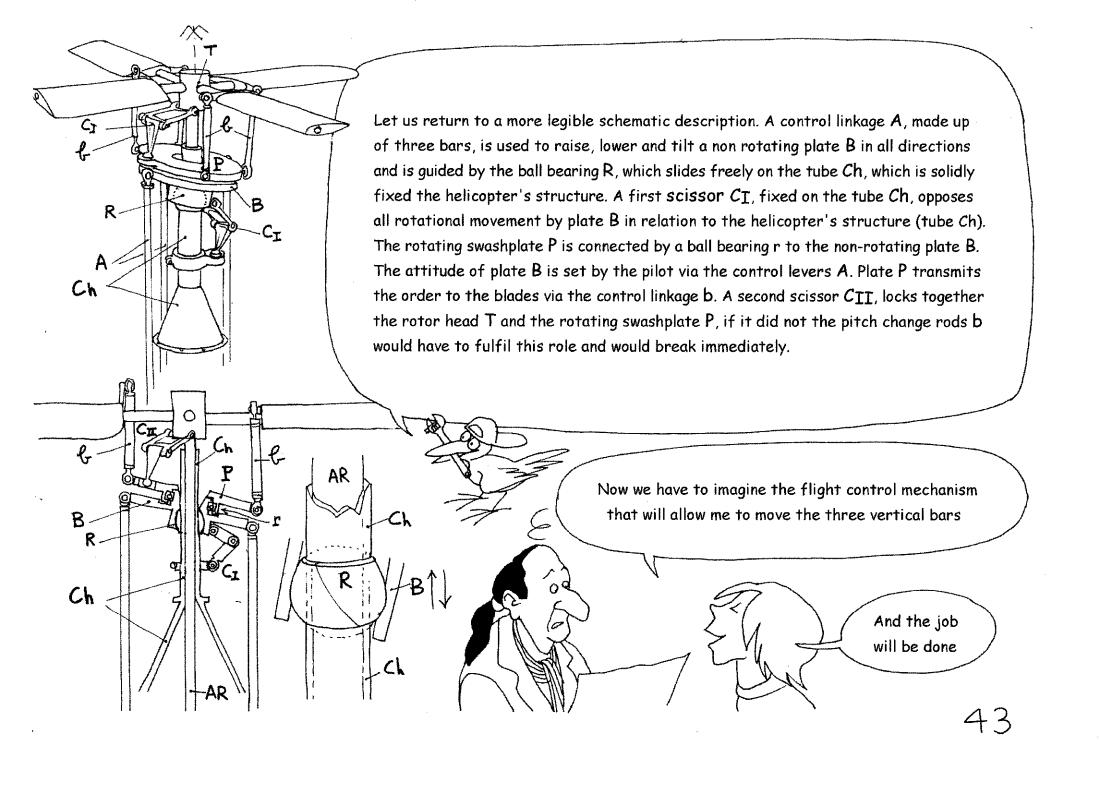


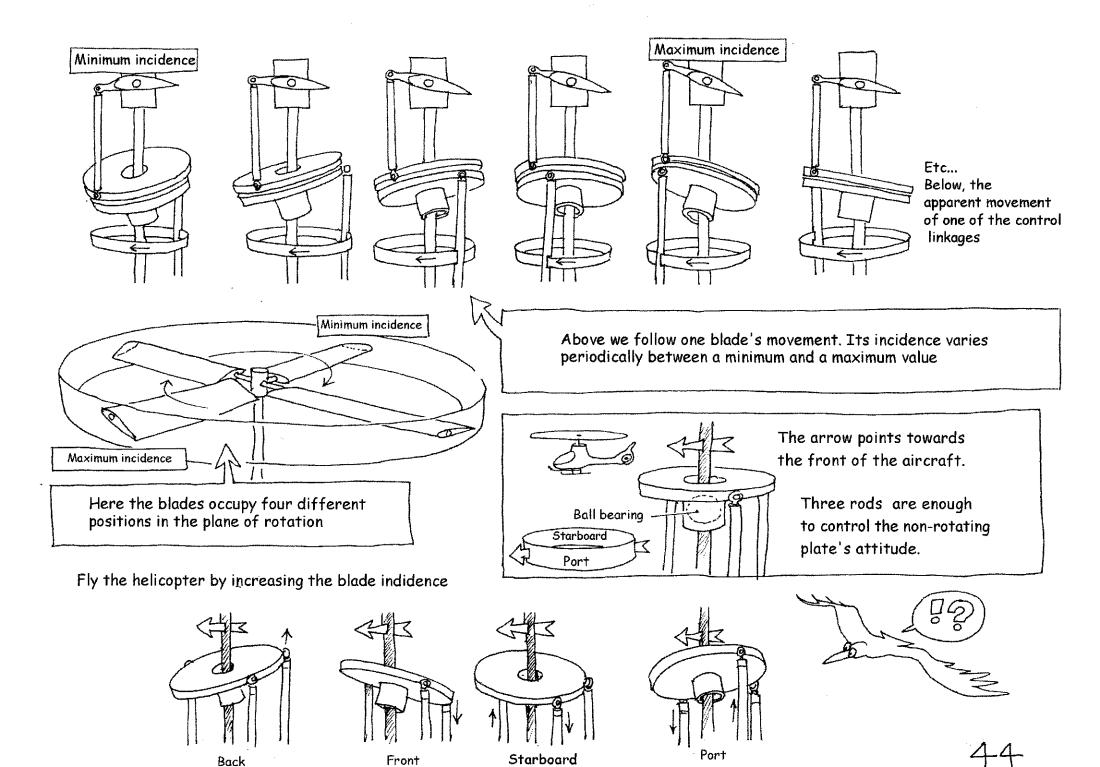
The non-rotating plate will be fixed to a rotating plate via a ball-bearing (see preceding page). The rotating plate will control the angle of the blades' angle by means of the pitch change levers.

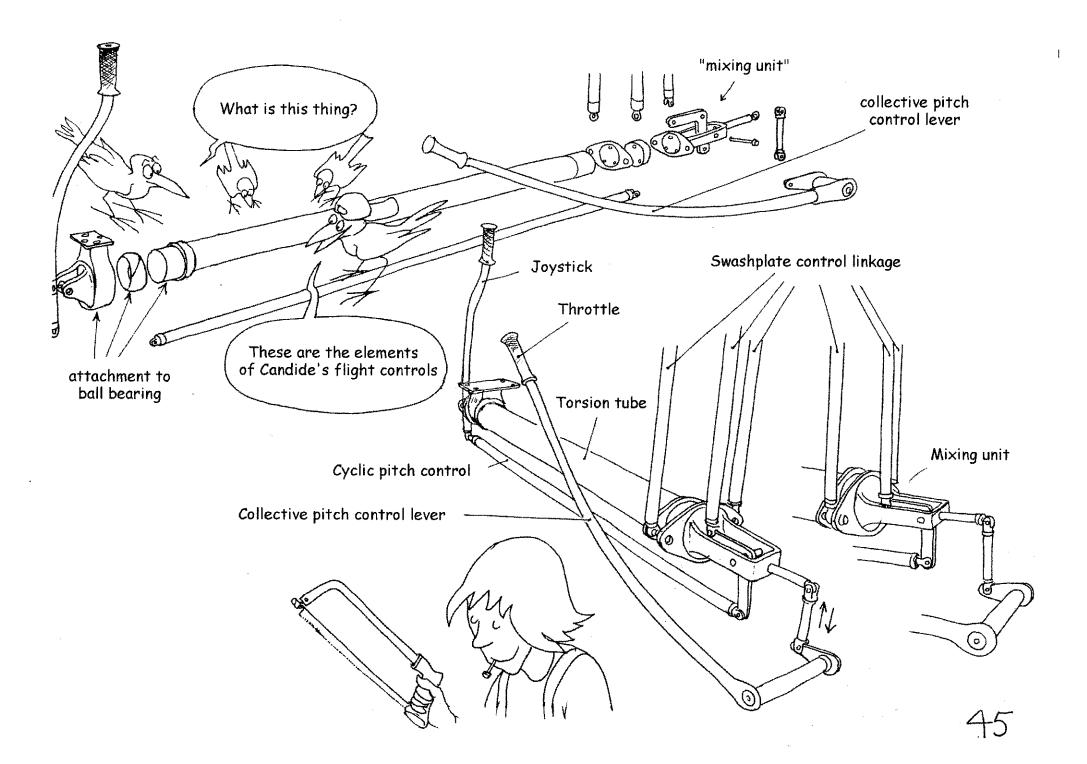


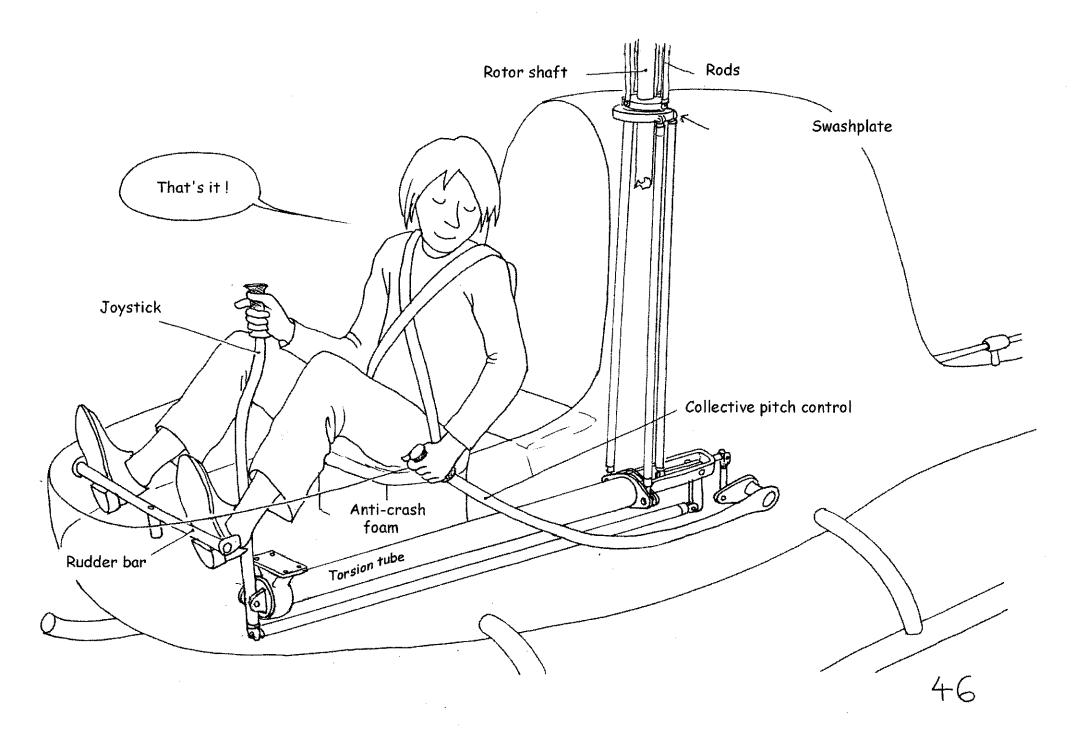


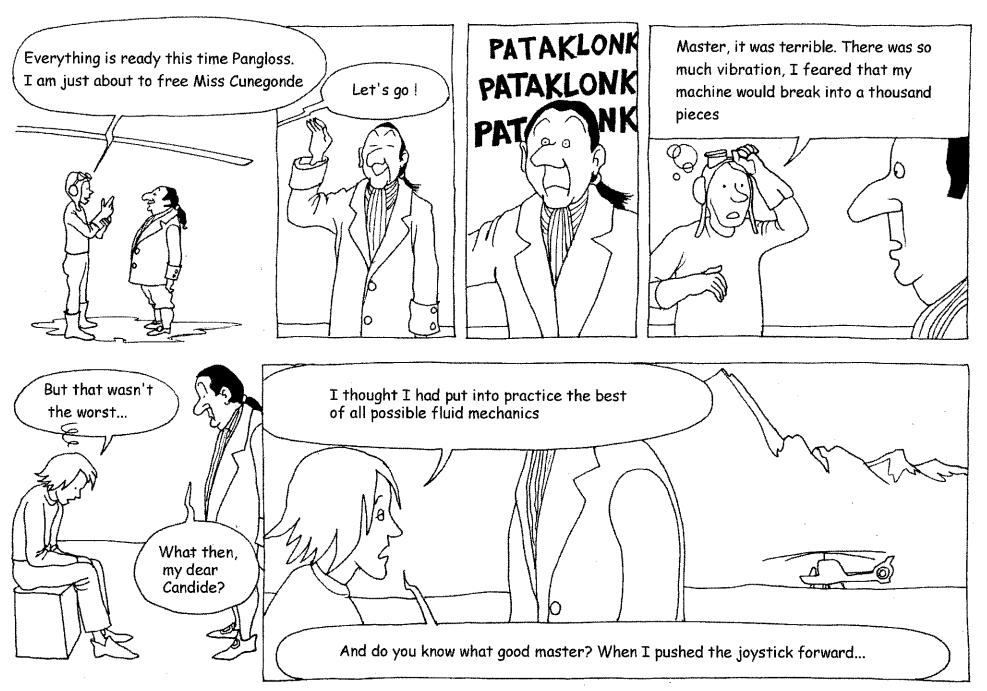








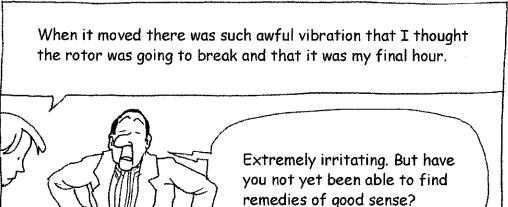




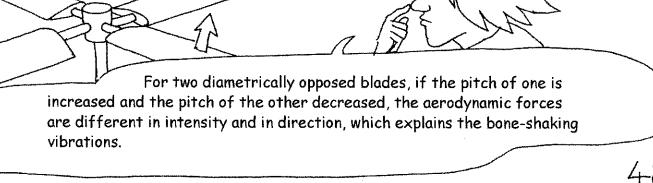


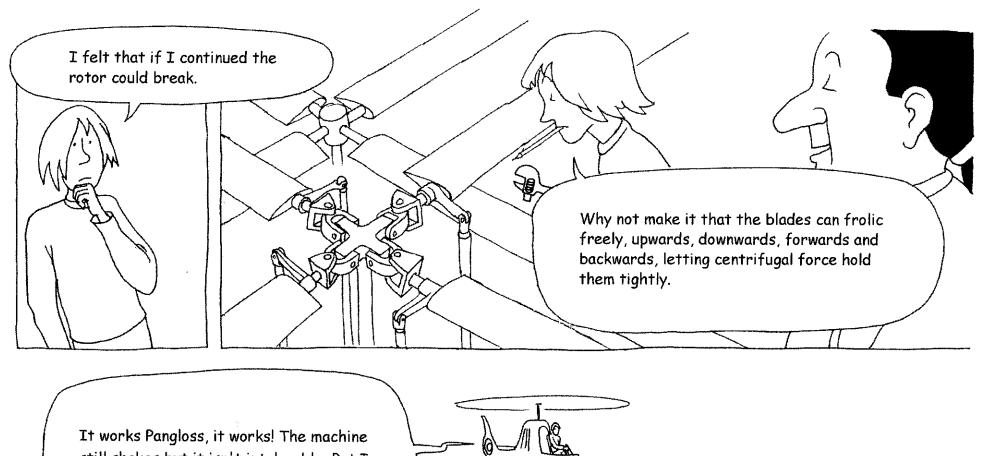






I felt that the machine began shaking when I used the pitch cycle variation. It was as if an invisible hand had seized the boss of the rotor






still shakes but it isn't intolerable. But I still can't understand the joystick's response Joystick towards the front, it moves towards the right. Joystick towards the right, the machine rears up and then goes backwards. Joystick leftwards, it's nose drops and it moves forwards. Joystick backwards and it moves to the left

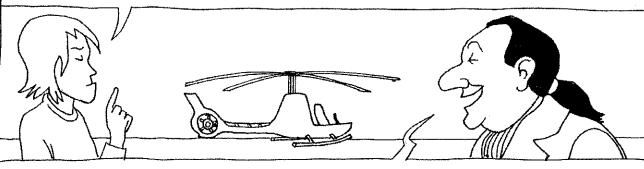
That means that your machine is obeying your orders but putting them into effect at ... 90°

It incomprehensible but it's exactly that.




The solution is simple then. Modify your controls in consequence.

I could not sit in a machine whose behaviour was so far from being understood, my good master.



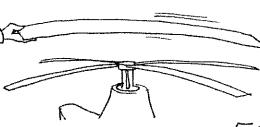
Candide, Candide, there are many things that are familiar to us but whose essence escapes us. Let us see: The Sun turns around the Earth but we do not know why. We have not understood this abhorrence of emptiness that makes mercury climb in a barometer. The sufficient reason for the black energy that provokes the reacceleration of our cosmos is still unknown to us. Should we then, because of that, abstain from measuring all the phenomena that nature offers us?




And love, the tender feelings you have for Miss Cunegonde?

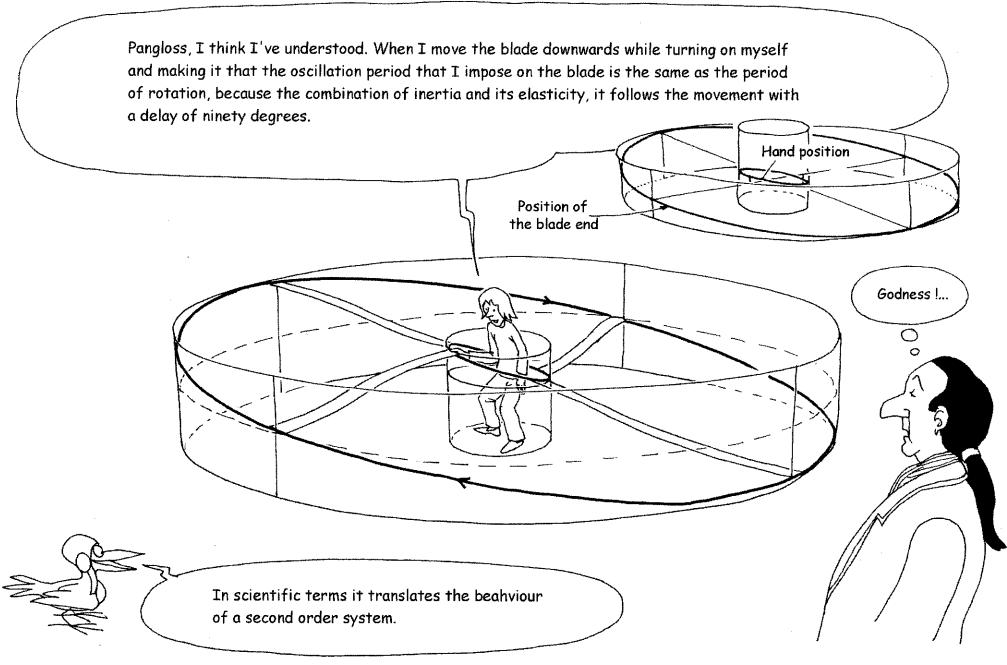


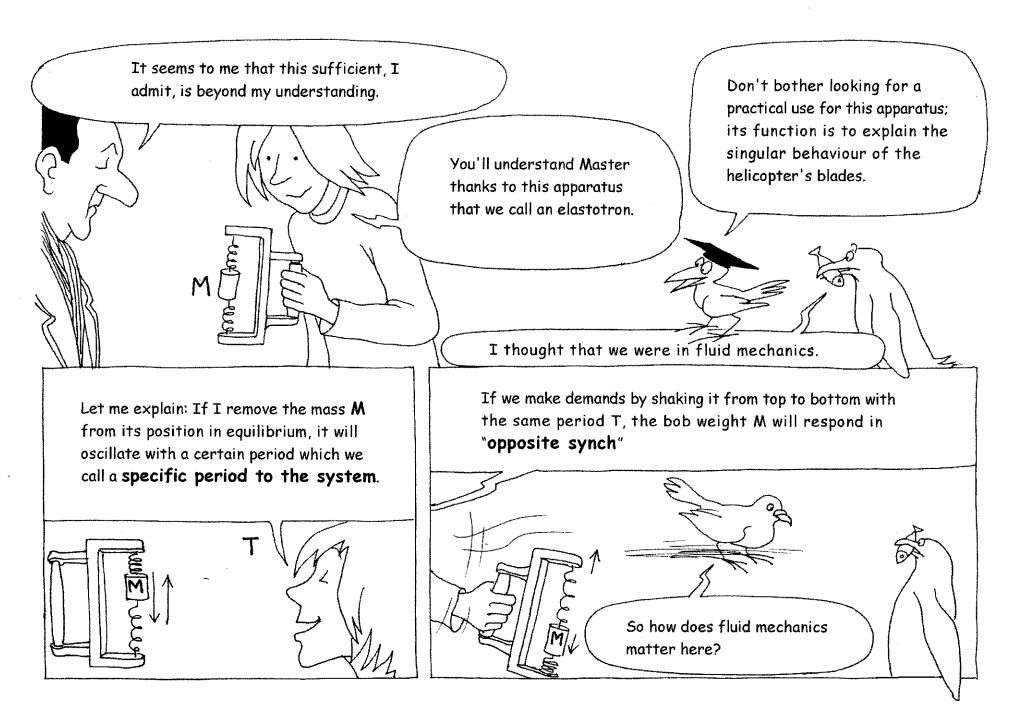
If this flight mechanics is the best of all possible flight mechanics, what, therefore, are the others...




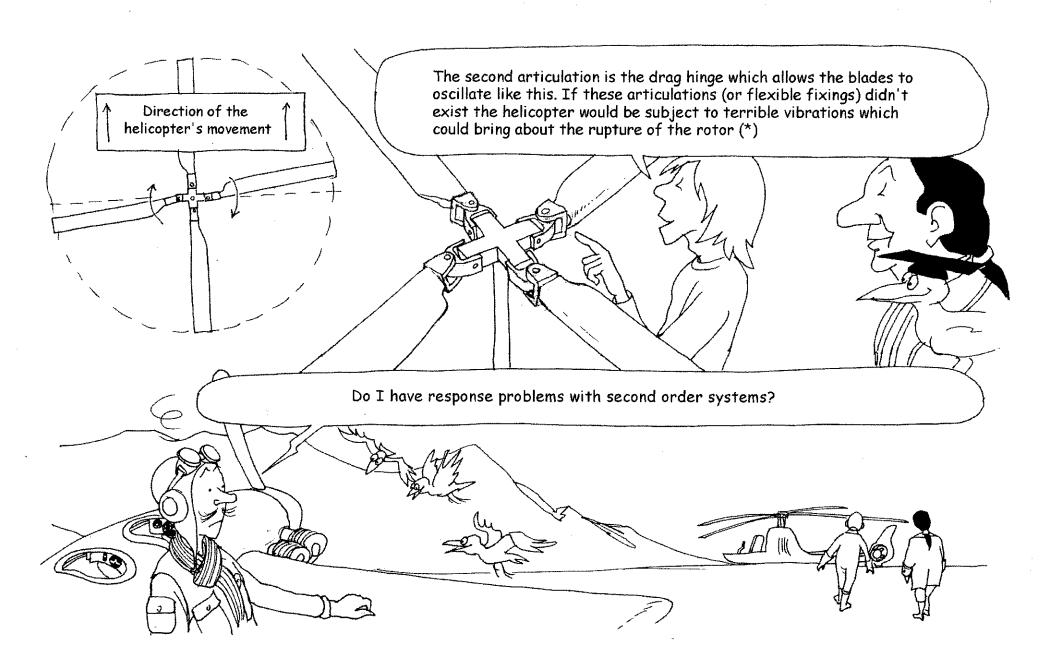
Cyclic Delayed Reaction














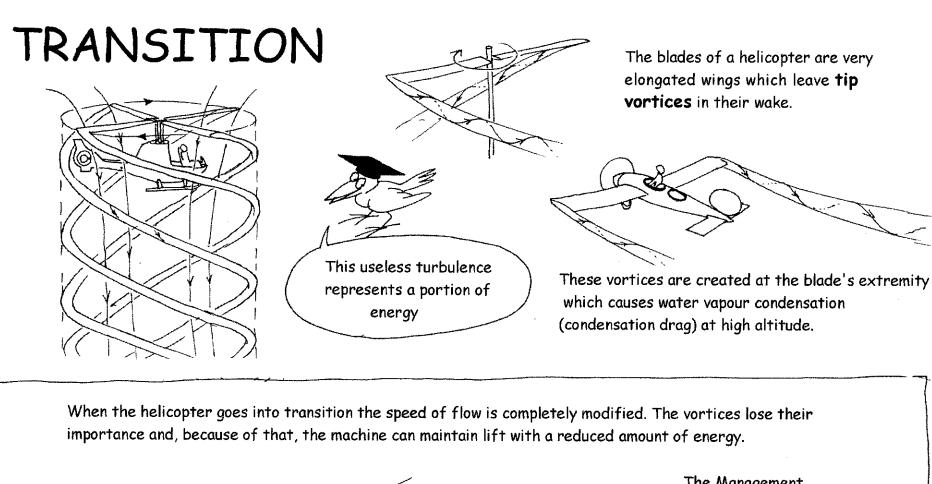
(*) Because of the problems he encountered during his experiments with his autogiro, the Spaniard de la Cierva had to hurriedly introduce a system of "articulated blades plus shock absorbers" or else his rotor would have broken.

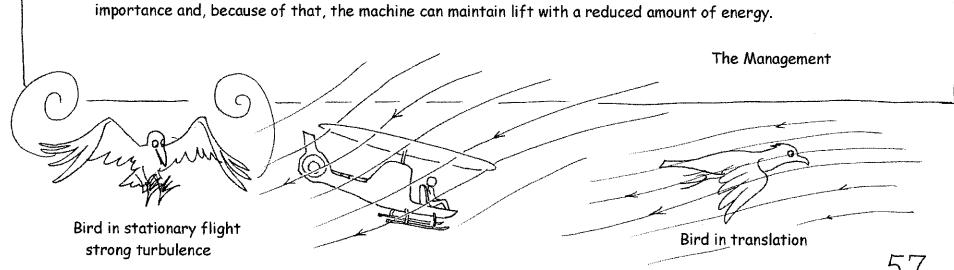
















It isn't hard. Look down there, there's something interesting, a fish.

Sur Marie Salar


You rear up to slow your speed and immobilize yourself in the air.

In and the




No service of the ser

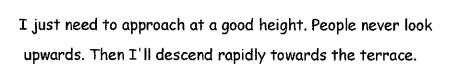
Company of the second of the s




And there you get back to a stationary flight regime by creating strong turbulence, therefore using more energy.



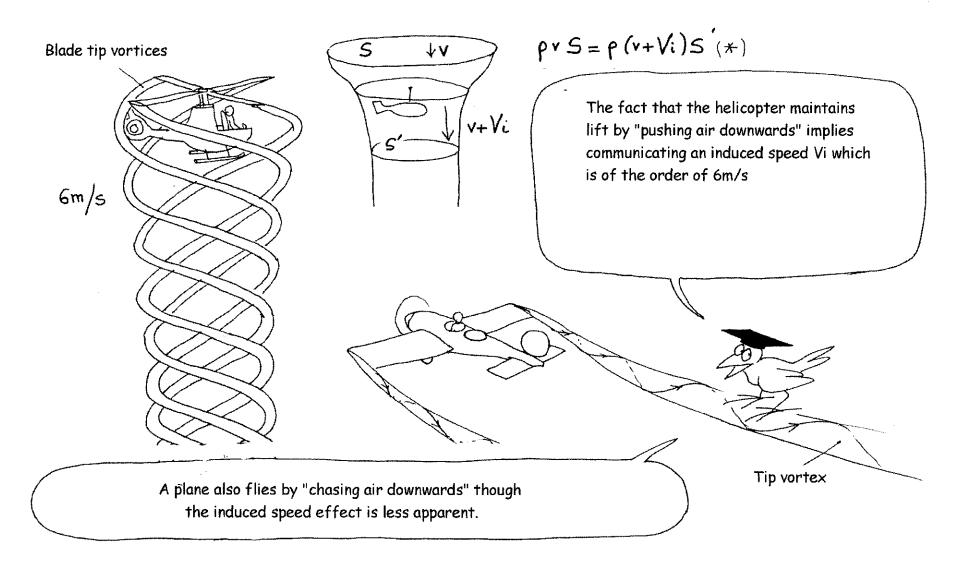
Pangloss, now I'm completely ready. This machine is extraordinarily stable and easy to handle. As soon as Cunegonde gets in, I'll go off as quickly as I can so that we'll be out of the range of fire of the Baron's archers.





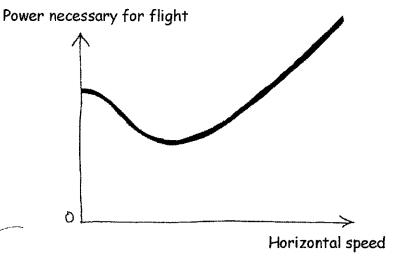


INDUCED SPEED



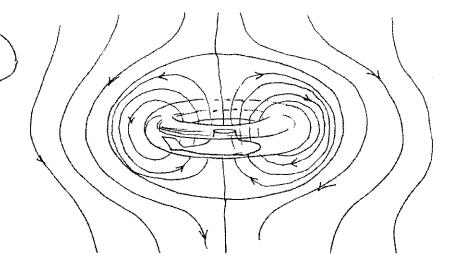
(*) This relation expresses the conservation of the airflow of a constant volume mass f. The requires that the section S' be smaller than the section S

Everything that is turbulent represents a loss of energy. Flight in translation avoids establishing a turbulent regime. So this way of maintaining constant altitude gives a lower energy consumption therefore.



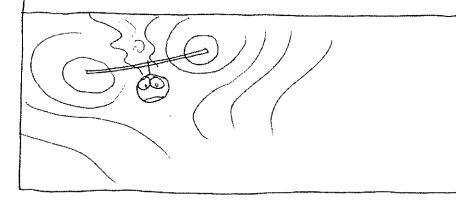
Less loss due to blade tip vortices

When the helicopter begins a vertical descent, the tip vortices interact when the vertical speed reaches $\frac{1}{4}$ Vi

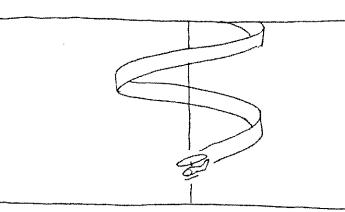


When the speed of descent reaches three quarters that of the induced speed, the vortices come together and form a large toric **vortex**.


Each blade takes the preceding tip vortex in relay and amplifies it. The losses increase. As well as that, this geometry is very unstable.



So to drop towards a landing site, pilots prefer to adopt a spiral approach, keeping a translation regime.




Morals: I'll approach the top of the tower horizontally. I'll sharply reduce my speed at the last moment going into stationary flight then making a final descent at a moderate vertical speed, let's say one meter per second.





So as to avoid the dangerous passage into a vortice regime

Now let's resume our flight trials

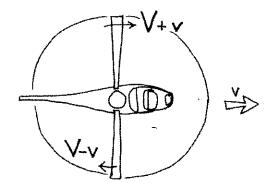
Loss of lift on the retreating blade





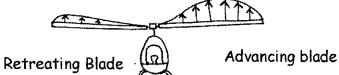


Advancing blade

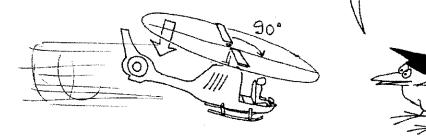


Retreating Blade

Either V, the speed at the tip of the blade or v, the helicopters flying speed, the relative wind applied on the advancing blade is V + v. That of the receding blade is V - v. So the pressure forces exerted on the two blades are very different.




We would tempted to think that at high speed the helicopter should tend to tip over towards the side. But because of the 90° delay in the machine's "response" it tends to rear up.




The direction of rotation of the rotors is different according to country. So for French helicopters the advancing blade is on the left whereas it is to the right on American machines. But this doesn't change anything that has been said.


The Management




Candide, I've thought of something. The Baron doesn't know anything about your project, nor does Miss Cunegonde. How can you make sure that she'll be on the tower terrace when you arrive there?




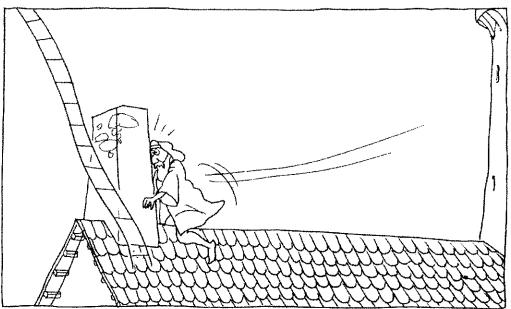















Oh dear. A problem with the motor. I must conserve the regime of the rotor, the revs and my speed. I'll have to set the collective pitch to the minimum





OK, now the air flow is inverted. It's going from the top to the bottom. My helicopter has been turned into an autogyro. The motor part, the rotor's autorotation, pulls the rest.

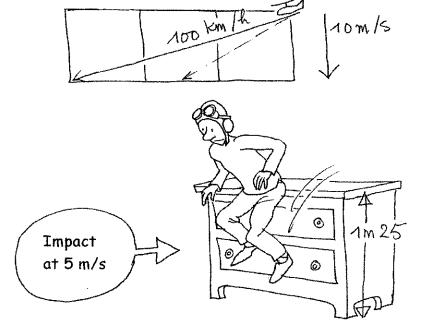
So a helicopter can ... glide?

Have to believe it

We're descending very fast though: 10 m/s Not like a stone, but not far off.

In an autorotation regime a helicopter has a speed of 100 km/h, which corresponds to a aerodynamic efficiency of 3. In a vertical autorotation regime the falling speed will be 20 m/s and on impact all passengers would be killed. To clarify, a man could support an impact at 5 m/s, which is equivalent to jumping off a wardrobe. An impact at 10 m/s corresponds to a drop from 5 meters.

The Management

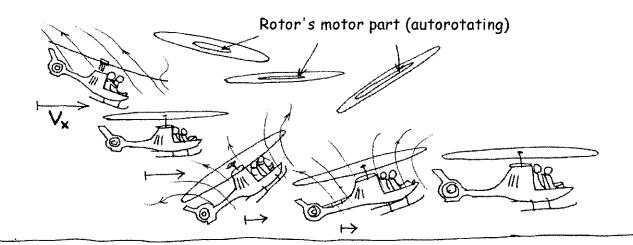


$$(*)V_{(m/s)}=\sqrt{2gZ}=\sqrt{20Z}$$
 (meters)

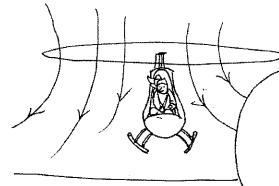
FLARE

I'll have to improvise ...







At ten meters up Candide pulls the joystick hard and maintains the collective pitch at minimum. The machine lifts up its nose and the blades are attacked with a stronger relative wind incidence, which increases the motor part of the autorotating rotor. It then converts the translation's kinetic energy into rotational energy. Then he pushed the joystick.




Then he pulls down the collective pitch lever. The airflow inverts. The rotor then goes from an "autogyro" regime to a "helicopter regime". By using the ground effect he uses the energy stocked by the rotor (*)






How boring this baron is. For once something amusing appears and he wants to lock up the inventor. We shall sort this out. Plissonneau, pass me your sword if you please.

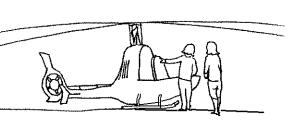




And Marquis is much better than Baron. So now will you go easier daddy?







You see, my dear Candide, that everything is for the best in all possible worlds. For if you had not been thrown out of the baron's castle, with many kicks in your nether regions, you wouldn't have invented the helicopter

